

SUBMITTAL

Project

Chillers 2023

Date

lunes, 13 de marzo de 2023

General Contractor

Mechanical Contractor

Mechanical Engineer

Table Of Conte	nts
Project: Chillers 2023	03/15/2023
Prepared By:	09:36a. m.
Unit Report	3
Certified Drawing	
Field Wiring Diagram	
Acoustic Summary	
Detailed Performance Report	11



Unit Report For Chiller 11 TR 460

 Project: Chillers 2023
 03/15/2023

 Prepared By:
 09:36a. m.

Unit Information

Tag Name:	Chiller 11 TR 460	
Model Number:	30RAP011	
Condenser Type:	Air Cooled	
Compressor Type:		
Nameplate Voltage:		V-Ph-Hz
Quantity:	4	
Manufacturing Source:	Charlotte, NC USA	
	R410A	
Independent Refrigerant Ci	rcuits:1	
Capacity Control Steps:		
Minimum Capacity:	40.0	%
Shipping Weight:	758	lb
Operating Weight:	762	lb
Unit Length:	67	in
Unit Width:	41	in
Unit Height:	67	in

Accessories and Installed Options

Evaporator Heater
Micro Channel
Low Sound - Aero Acoustic Fans
Single Point
High Efficiency Variable Condenser Fan

Chiller Warranty Information (Note: for US & Canada only)

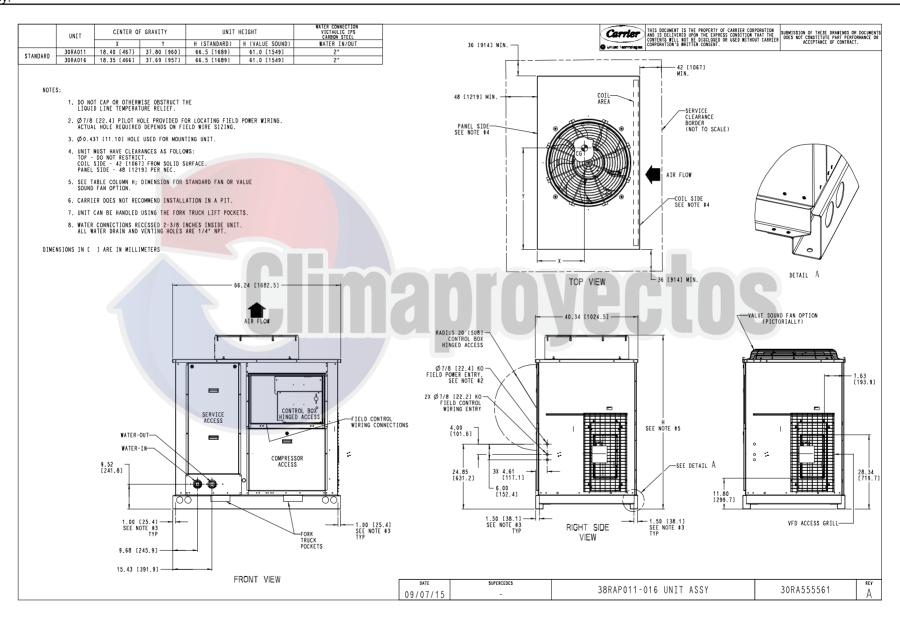
First Year - Parts Only (Standard)

Ordering Information

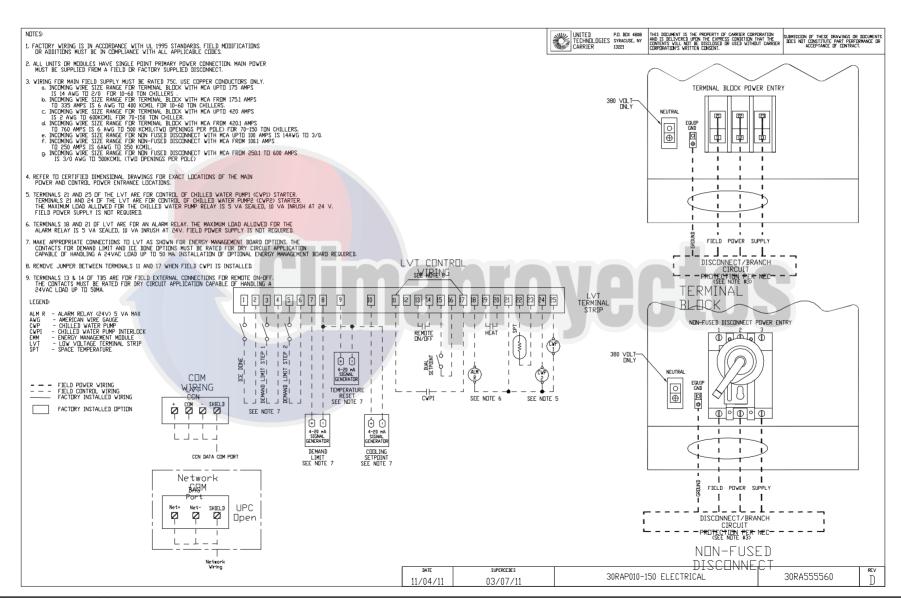
Part Number	Description	Quantity
30RAP0116D-0D100	Packaged Chiller	1
	Base Unit	
	Evaporator Heater	
	Micro Channel	
	Low Sound - Aero Acoustic Fans	
	Single Point	
	High Efficiency Variable Condenser Fan	



Project: Chillers 2023 Prepared By:



Packaged Chiller Builder NACO 3.59x







30RAP with Greenspeed®Intelligence



Unit Information

Tag Name:	Chiller 11 TR 460	
Model Number:	30RAP011	
Quantity:	1	
Manufacturing Source:	Charlotte, NC USA	
ASHRAE 90.1: 201	3/2016, 2010, 2007	
Refrigerant:	R-410A	
Independent Refrigerant	Circuits: 1	
Shipping Weight:	758	lb
Operating Weight:	762	lb
Refrigerant Weight (Circ	uit A):8	lb
Unit Length:	67	in
Unit Width:	41	in
Unit Height:	67	in
Chiller Pressure Drop*:	13.0	ft H2C
The second secon		

*Use Chiller Pressure Drop for sizing pumps. This value includes losses due to chiller piping, fittings, 40 mesh factory supplied strainer and BPHX.

Evaporator Information

Fluid Type:	Fresh Water	
Fouling Factor:	0.000100	(hr-sqft-F)/BTU
Leaving Temperature:	44.00	°F
Entering Temperature:	54.00	°F
Fluid Flow:	23.44	gpm
Evaporator Pressure Drop*:	12.2	ft H2O
*Refer to Chiller Pressure Dro	op for sizing pun	nos.

Condenser Information

Altitude: 0.000	ft
Number of Fans:1	
Total Condenser Fan Air Flow: 9,400.	CFM
Entering Air Temperature: 95.0	°F

Integrated Pump Information

No Pump Selected

Performance Information

Cooling Capacity:	9.802	Tons
Total Compressor Power:	9.463	kW
Total Fan Motor Power:	1.207	kW
Total Unit Power (without pump):	10.67	kW
Efficiency (without pump) (EER):	11.02	BTU/Wh
IPI V· IP·	17.60	BTU/Wh

Accessories and Installed Options

Evaporator Heater
Micro Channel
Low Sound - Aero Acoustic Fans
Single Point
High Efficiency Variable Condenser Fan

Electrical Information

		-
Unit Voltage:	460-3-60 V-Ph-Hz	
Utili Vullage	400-3-00 V-FII-HZ	
Connection Type:	Single Point	

	Electrical	Electrical
Amps	Circuit 1	Circuit 2
MCA	24.7	
MOCP	35.0	
ICF	85.7	
Rec Fuse Size	30.0	

Sound power measured in accordance with ANSI/AHRI Standard 370-2015.

Certified in accordance with the AHRI Air-Cooled Water-Chilling Packages Certification Program, which is based on AHRI Standard 550/590 (I-P) and AHRI Standard 551/591 (SI). Certified units may be found in the AHRI Directory at www.ahridirectory.org.

Summary Performance Report For Chiller 11 TR 460

Project: Chillers 2023 03/15/2023
Prepared By: 03/36a. m.

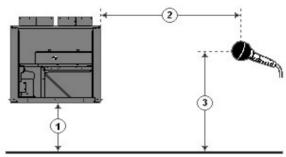


Summary Performance Report For Chiller 11 TR 460

Project: Chillers 2023 03/15/2023
Prepared By: 09:36a. m.

Unit Parameters

Tag Name:	Chiller 11 TR 460	
Model Number:		
Condenser Type:	Air Cooled	
Compressor Type:	Scroll	
Chiller Nameplate Voltage:	460-3-60	V-Ph
Hz		
Quantity:		
Manufacturing Source:	Charlotte, NC USA	
Refrigerant:	R-410A	
Shipping Weight:	758	lb
Operating Weight:	762	lb
Refrigerant Weight (Circuit A):	8	lb
Unit Length:	67	in
Unit Width:	41	in
Unit Height:		in



- 1 Chiller Height Above Ground
- 2 Horizontal Distance From Chiller to Receiver
- 3 Receiver Height Above Ground (See Note 3)

Accessories and Installed Options

Evaporator Heater Micro Channel Low Sound - Aero Acoustic Fans Single Point High Efficiency Variable Condenser Fan

Acoustic Information

Table 1. A-Weighted Sound Power Levels (dB re 1 picowatt). See note #1.

Octave Band Center Frequency, Hz	31	63	125	250	500	1k	2k	4k	8k	Overall
100% Load		55	70	75	80	82	78	75	64	86
75% Load		55	69	74	77	79	76	72	65	83
50% Load		55	64	-71	75	75	72	69	66	80
25% Load		56	54	64	72	68	68	66	64	76

Table 2. <u>A-Weighted Sound Pressure Levels</u> (dB re 20 micropascals) calculated based upon user defined input for dimensions 1, 2 and 3 as shown in above diagram. See note #2 and #3.

Octave Band Center Frequency, Hz	31	63	125	250	500	1k	2k	4k	8k	Overall
100% Load		28	42	48	53	54	51	47	37	58
75% Load		27	41	47	50	51	49	45	38	56
50% Load		27	36	44	47	48	45	41	38	53
25% Load		29	26	37	44	41	41	39	37	48

Notes: (1) Measurements performed in accordance with AHRI Standard 370-2015 for air cooled Chillers.

- (2) Chiller is assumed to be a point source on a reflecting plane.
- (3) Without user defined input, the default dimensions used to construct Table 2 are as follows:
 - 1 Chiller Height Above Ground = 0.0 ft
 - 2 Horizontal Distance From Chiller to Receiver = 30.0 ft
 - 3 Receiver Height Above Ground = 3.0 ft

Please refer to Performance Output Summary or Detailed Performance Report for Acoustic information







30RAP with Greenspeed®Intelligence



Unit Information

Tag Name: Chiller 11 TR 460	
Model Number: 30RAP011	
Condenser Type: Air Cooled	
Compressor Type: Scroll	
Nameplate Voltage: 460-3-60	V-Ph-Hz
Quantity:1	
Manufacturing Source: Charlotte, NC USA	
ASHRAE 90.1: 2013/2016, 2010, 2007	
Refrigerant: R-410A	
Capacity Control Steps: 3	
Minimum Capacity: 40.00	%
Minimum Capacity: 40.00 Shipping Weight: 758	lb
Operating Weight: 762	lb
Refrigerant Weight (Circuit A):8	lb
Unit Length: 67	in
Unit Width:41	in
Unit Height: 67	in
Minimum Outdoor Operating Temp:20.0	°F
Chiller Pressure Drop*: 13.0	ft H2O

*Use Chiller Pressure Drop for sizing pumps. This value includes losses due to chiller piping, fittings, 40 mesh factory supplied strainer and BPHX.

Performance Information

Cooling Capacity:	9.802	Tons
Total Compressor Power:	9.463	kW
Total Fan Motor Power:	1.207	kW
Total Unit Power (without pump):	10.67	kW
Efficiency (without pump) (EER):	11.02	BTU/Wh

Evaporator Information

Fluid Type:	Fresh Water	
Fouling Factor:		(hr-sqft-F)/BTU
Leaving Temperature:	44.00	°F
Entering Temperature:	54.00	°F
Fluid Flow:	23.44	gpm
Fluid Flow Min:	13.00	gpm
Fluid Flow Max:	50.00	gpm
*Refer to Chiller Pressure Dro		
Evaporator Pressure Drop*:	12.2	ft H2O
*Refer to Chiller Pressure Dro	p for sizing pun	nps.

Condenser Information

Altitude: 0.000	ft
Number of Fans: 1	
Total Condenser Fan Air Flow: 9,400.	CFM
Entering Air Temperature: 95.0	°F

Integrated Pump Information

No Pump Selected

Accessories and Installed Options

Evaporator Heater

Micro Channel

Low Sound - Aero Acoustic Fans

Single Point

High Efficiency Variable Condenser Fan

Electrical Information

Unit Voltage:	460-3-60	V-Ph-Hz
Connection Type:	Single Point	

	Electrical	Electrical
Amps	Circuit 1	Circuit 2
MCA	24.7	
MOCP	35.0	
ICF	85.7	
Rec Fuse Size	30.0	

Detailed Performance Summary For Chiller 11 TR 460

 Project: Chillers 2023
 03/15/2023

 Prepared By:
 09:36a. m.

Integrated Part Load Value (AHRI)

IPLV.IP:_______17.60 BTU/Wh

Unit Performance				
Percent of Full Load Capacity, %	100.00	75.00	50.00	25.00
Percent of Full Load Power, %	100.00	56.64	29.66	11.06
Unloading Sequence	Α	A	Α	Α
Cooling Capacity, Tons	9.802	7.351	4.901	2.450
Total Unit Power, kW	10.67	6.043	3.164	1.180
Efficiency (EER), BTU/Wh	11.02	14.60	18.59	24.93
Evaporator Data				
Fluid Entering Temperature, °F	54.00	51.49	48.99	46.50
Fluid Leaving Temperature, °F	44.00	44.00	44.00	44.00
Fluid Flow Rate, gpm	23.44	23.44	23.44	23.44
Fouling Factor, (hr-sqft-F)/BTU	0.000100	0.000100	0.000100	0.000100
Pressure Drop, psi	5.64	5.66	5.69	5.72
Condenser Data				
Entering Air Temperature, °F	95.0	80.0	65.0	55.0

For some 75% operating points, the efficiency may be calculated at a condenser inlet air operating temperature as much as 0.8 degrees higher.

Sound power measured in accordance with ANSI/AHRI Standard 370-2015.

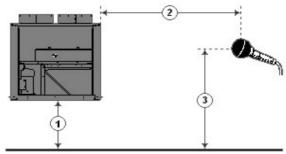
Certified in accordance with the AHRI Air-Cooled Water-Chilling Packages Certification Program, which is based on AHRI Standard 550/590 (I-P) and AHRI Standard 551/591 (SI). Certified units may be found in the AHRI Directory at www.ahridirectory.org.

Detailed Performance Summary For Chiller 11 TR 460

Project: Chillers 2023 03/15/2023
Prepared By: 09:36a. m.

Unit Parameters

Tag Name:	Chiller 11 TR 460	
Model Number:		
Condenser Type:	Air Cooled	
Compressor Type:		
Chiller Nameplate Voltage:		V-Ph-
Hz		
Quantity:	1	
Manufacturing Source:	Charlotte, NC USA	
Refrigerant:	R-410A	
Shipping Weight:		lb
Operating Weight:	762	lb
Refrigerant Weight (Circuit A):		lb
Unit Length:		in
Unit Width:		in
Unit Height:	67	in



- 1 Chiller Height Above Ground
- 2 Horizontal Distance From Chiller to Receiver
- 3 Receiver Height Above Ground (See Note 3)

Accessories and Installed Options

Evaporator Heater Micro Channel Low Sound - Aero Acoustic Fans Single Point High Efficiency Variable Condenser Fan

Acoustic Information

Table 1. A-Weighted Sound Power Levels (dB re 1 picowatt). See note #1.

Octave Band Center Frequency, Hz	31	63	125	250	500	1k	2k	4k	8k	Overall
100% Load		55	70	75	80	82	78	75	64	86
75% Load	1	55	69	74	_77	79	76	72	65	83
50% Load		55	64	71	75	75	7 2	69	66	80
25% Load		56	54	64	72	68	68	6 6	64	76

Table 2. <u>A-Weighted Sound Pressure Levels</u> (dB re 20 micropascals) calculated based upon user defined input for dimensions 1, 2 and 3 as shown in above diagram. See note #2 and #3.

Octave Band Center Frequency, Hz	31	63	125	250	500	1k	2k	4k	8k	Overall
100% Load		28	42	48	53	54	51	47	37	58
75% Load		27	41	47	50	51	49	45	38	56
50% Load		27	36	44	47	48	45	41	38	53
25% Load		29	26	37	44	41	41	39	37	48

Notes: (1) Measurements performed in accordance with AHRI Standard 370-2015 for air cooled Chillers.

- (2) Chiller is assumed to be a point source on a reflecting plane.
- (3) Without user defined input, the default dimensions used to construct Table 2 are as follows:
 - 1 Chiller Height Above Ground = 0.0 ft
 - 2 Horizontal Distance From Chiller to Receiver = 30.0 ft
 - 3 Receiver Height Above Ground = 3.0 ft