

SUBMITTAL

Project

Chillers 2023

Date

lunes, 13 de marzo de 2023

General Contractor

Mechanical Contractor

Mechanical Engineer

Table Of Cont	ents
Project: Chillers 2023	03/15/2023
Project: Chillers 2023 Prepared By:	09:40a. m
Unit Report	3
Certified Drawing	4
Field Wiring Diagram	6
Acoustic Summary	
D . 11 1 D	11



Unit Report For Chiller 15 TR 460

 Project: Chillers 2023
 03/15/2023

 Prepared By:
 09:40a. m.

Unit Information

Tag Name:	Chiller 15 TR 460	
Model Number:		
Condenser Type:	Air Cooled	
Compressor Type:	Scroll	
Nameplate Voltage:	460-3-60	V-Ph-Hz
Quantity:	1	
Manufacturing Source:	Charlotte, NC USA	
Refrigerant:	R410A	
Independent Refrigerant Ci	rcuits:1	
Capacity Control Steps:	3	
Minimum Capacity:	40.0	%
Shipping Weight:	793	lb
Operating Weight:	800	lb
Unit Length:	67	in
Unit Width:	41	in
Unit Hoight:	67	in

Accessories and Installed Options

Evaporator Heater
Micro Channel
Low Sound - Aero Acoustic Fans
Single Point
High Efficiency Variable Condenser Fan

Chiller Warranty Information (Note: for US & Canada only)

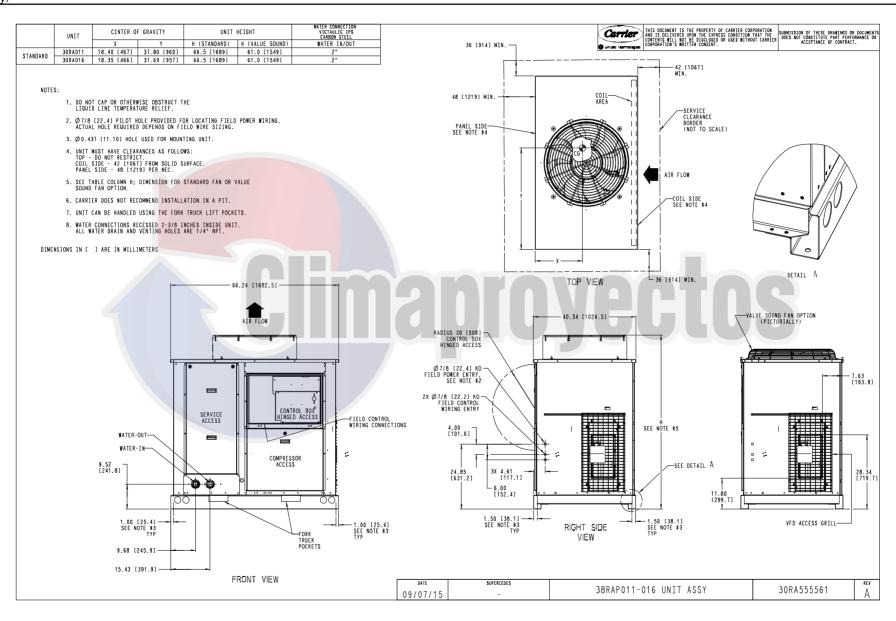
First Year - Parts Only (Standard)

Ordering Information

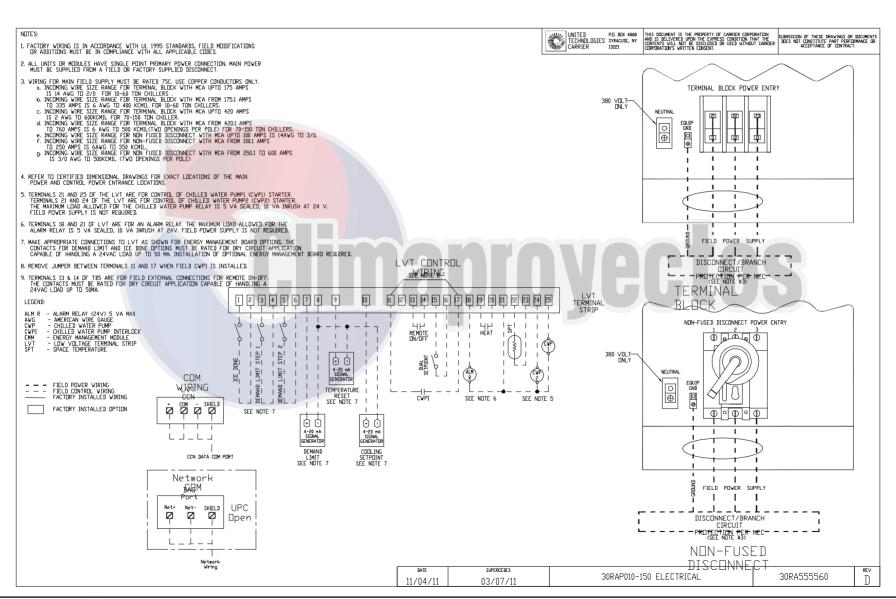
Part Number	Description	Quantity
30RAP0166D-0D100	Packaged Chiller	1
	Base Unit	
	Evaporator Heater	
	Micro Channel	
	Low Sound - Aero Acoustic Fans	
	Single Point	
	High Efficiency Variable Condenser Fan	



Project: Chillers 2023 Prepared By:



Packaged Chiller Builder NACO 3.59x







30RAP with Greenspeed®Intelligence



Unit Information

Tag Name: Ch	niller 15 TR 460	
Model Number:	30RAP016	
Quantity:	1	
Manufacturing Source: Cha	arlotte, NC USA	
ASHRAE 90.1: 2013/20	016, 2010, 2007	
Refrigerant:	R-410A	
Independent Refrigerant Circ	cuits:1	
Shipping Weight:	793	lb
Operating Weight:	800	lb
Refrigerant Weight (Circuit A	4): 10	lb
Unit Length:	67	in
Unit Width:	41	in
Unit Height:	67	in
Chiller Pressure Drop*:	12.0	ft H2

*Use Chiller Pressure Drop for sizing pumps. This value includes losses due to chiller piping, fittings, 40 mesh factory supplied strainer and BPHX.

Evaporator Information

Fluid Type:	Fresh Water	
Fouling Factor:	0.000100	(hr-sqft-F)/BTU
Leaving Temperature:	44.00	°F
Entering Temperature:	54.00	°F
Fluid Flow:	32.51	gpm
Evaporator Pressure Drop*:	10.6	ft H2O
*Refer to Chiller Pressure Dro	p for sizing pun	nps.

Condenser Information

Altitude: 0.00	0 ft
Number of Fans:	1
Total Condenser Fan Air Flow: 9,400	. CFM
Entering Air Temperature: 95.	0 °F

Integrated Pump Information

No Pump Selected

Performance Information

Cooling Capacity:	13.60	Tons
Total Compressor Power:	14.80	kW
Total Fan Motor Power:	1.262	kW
Total Unit Power (without pump):	16.06	kW
Efficiency (without pump) (EER):	10.16	BTU/Wh
IPLV:.IP:	16.95	BTU/Wh

Accessories and Installed Options

Evaporator Heater Micro Channel Low Sound - Aero Acoustic Fans Single Point High Efficiency Variable Condenser Fan

Electrical Information

Unit Voltage:		V-Ph-H
Connection Type:	Single Point	

	Electrical	Electrical
Amps	Circuit 1	Circuit 2
MCA	32.5	
MOCP	45.0	
ICF	144.1	
Rec Fuse Size	40.0	

Sound power measured in accordance with ANSI/AHRI Standard 370-2015.

Certified in accordance with the AHRI Air-Cooled Water-Chilling Packages Certification Program, which is based on AHRI Standard 550/590 (I-P) and AHRI Standard 551/591 (SI). Certified units may be found in the AHRI Directory at www.ahridirectory.org.

Summary Performance Report For Chiller 15 TR 460

Project: Chillers 2023 03/15/2023
Prepared By: 03/15/2023
09:40a. m.

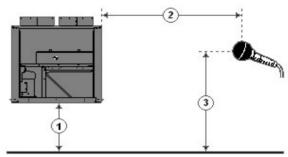


Summary Performance Report For Chiller 15 TR 460

Project: Chillers 2023 03/15/2023
Prepared By: 09:40a. m.

Unit Parameters

Tag Name:	Chiller 15 TR 460	
Model Number:		
Condenser Type:	Air Cooled	
Compressor Type:		
Chiller Nameplate Voltage:		V-PI
Hz		
Quantity:	1	
Manufacturing Source:	Charlotte, NC USA	
Refrigerant:		
Shipping Weight:		lb
Operating Weight:		lb
Refrigerant Weight (Circuit A):		lb
Unit Length:		in
Unit Width:		in
Unit Height:		in



- 1 Chiller Height Above Ground
- 2 Horizontal Distance From Chiller to Receiver
- 3 Receiver Height Above Ground (See Note 3)

Accessories and Installed Options

Evaporator Heater Micro Channel Low Sound - Aero Acoustic Fans Single Point High Efficiency Variable Condenser Fan

Acoustic Information

Table 1. A-Weighted Sound Power Levels (dB re 1 picowatt). See note #1.

Octave Band Center Frequency, Hz	31	63	125	250	500	1k	2k	4k	8k	Overall
100% Load		55	71	79	82	82	78	76	67	87
75% Load		55	70	79	80	78	77	74	68	85
50% Load	-	55	68	78	78	75	74	72	68	83
25% Load		56	53	68	75	73	69	6 8	63	78

Table 2. A-Weighted Sound Pressure Levels (dB re 20 micropascals) calculated based upon user defined input for dimensions 1, 2 and 3 as shown in above diagram. See note #2 and #3.

Octave Band Center Frequency, Hz	31	63	125	250	500	1k	2k	4k	8k	Overall
100% Load		28	44	51	54	54	51	48	40	59
75% Load		27	43	51	52	51	49	47	40	58
50% Load		27	40	50	51	47	46	45	40	56
25% Load		29	25	41	47	45	42	40	35	51

Notes: (1) Measurements performed in accordance with AHRI Standard 370-2015 for air cooled Chillers.

- (2) Chiller is assumed to be a point source on a reflecting plane.
- (3) Without user defined input, the default dimensions used to construct Table 2 are as follows:
 - 1 Chiller Height Above Ground = 0.0 ft
 - 2 Horizontal Distance From Chiller to Receiver = 30.0 ft
 - 3 Receiver Height Above Ground = 3.0 ft

Please refer to Performance Output Summary or Detailed Performance Report for Acoustic information



03/15/2023 Prepared By: 09:40a. m.





30RAP with Greenspeed®Intelligence



Unit Information

AI.	int iniormation				
	Tag Name:	Chiller 1	5 TR	460	
	Model Number:				
	Condenser Type:	Ai	r Co	oled	
	Compressor Type:		S	croll	
	Nameplate Voltage:		460-	3-60	V-Ph-Hz
	Quantity:			1	
	Manufacturing Source:	Charlotte,	NC I	USA	
	ASHRAE 90.1:201	3/2016, 20	10, 2	2007	
	Refrigerant:		R-4	10A	
	Capacity Control Steps:			3	
	Minimum Capacity:		4	0.00	%
	Shipping Weight:			793	lb
	Operating Weight:			800	lb
	Refrigerant Weight (Circ	uit A):		10	lb
	Unit Length:			67	in
	Unit Width:			41	in
	Unit Height:			67	in
	Minimum Outdoor Opera	ating Temp:	-:	20.0	°F
	Chiller Pressure Drop*:			12.0	ft H2O

*Use Chiller Pressure Drop for sizing pumps. This value includes losses due to chiller piping, fittings, 40 mesh factory supplied strainer and BPHX.

Performance Information

Cooling Capacity:	13.60	Tons
Total Compressor Power:	14.80	kW
Total Fan Motor Power:	1.262	kW
Total Unit Power (without pump):	16.06	kW
Efficiency (without pump) (EER):	10.16	BTU/Wh

Evaporator Information

Fluid Type:	Fresh Water	
Fouling Factor:	0.000100	(hr-sqft-F)/BTU
Leaving Temperature:	44.00	°F
Entering Temperature:	54.00	°F
Fluid Flow:	32.51	gpm
Fluid Flow Min:	17.00	gpm
Fluid Flow Max:	66.00	gpm
*Refer to Chiller Pressure Dro	op for sizing pun	nps.
Evaporator Pressure Drop*:	10.6	ft H2O
*Refer to Chiller Pressure Dro	op for sizing pun	nps.

Condenser Information

Altitude:	0.000	ft
Number of Fans:	1	
Total Condenser Fan Air Flow:	9,400.	CFM
Entering Air Temperature:	95.0	°F

Integrated Pump Information

No Pump Selected

Accessories and Installed Options

Evaporator Heater Micro Channel Low Sound - Aero Acoustic Fans Single Point High Efficiency Variable Condenser Fan

Electrical Information

Unit Voltage:	460-3-60	V-Ph-Hz
Connection Type:		

Amps	Electrical Circuit 1	Electrical Circuit 2
MCA	32.5	
MOCP	45.0	
ICF	144.1	
Rec Fuse Size	40.0	

Detailed Performance Summary For Chiller 15 TR 460

 Project: Chillers 2023
 03/15/2023

 Prepared By:
 09:40a. m.

Integrated Part Load Value (AHRI)

IPLV.IP:_______16.95 BTU/Wh

Unit Performance				
Percent of Full Load Capacity, %	100.00	75.00	50.00	25.00
Percent of Full Load Power, %	100.00	53.46	27.44	11.97
Unloading Sequence	Α	A	A	A
Cooling Capacity, Tons	13.60	10.20	6.798	3.399
Total Unit Power, kW	16.06	8.588	4.408	1.922
Efficiency (EER), BTU/Wh	10.16	14.25	18.51	21.22
Evaporator Data				
Fluid Entering Temperature, °F	54.00	51.49	48.99	46.50
Fluid Leaving Temperature, °F	44.00	44.00	44.00	44.00
Fluid Flow Rate, gpm	32.51	32.51	32.51	32.51
Fouling Factor, (hr-sqft-F)/BTU	0.000100	0.000100	0.000100	0.000100
Pressure Drop, psi	5.22	5.24	5.27	5.29
Condenser Data				
Entering Air Temperature, °F	95.0	80.0	65.0	55.0

For some 75% operating points, the efficiency may be calculated at a condenser inlet air operating temperature as much as 0.8 degrees higher.

Sound power measured in accordance with ANSI/AHRI Standard 370-2015.

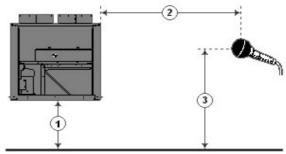
Certified in accordance with the AHRI Air-Cooled Water-Chilling Packages Certification Program, which is based on AHRI Standard 550/590 (I-P) and AHRI Standard 551/591 (SI). Certified units may be found in the AHRI Directory at www.ahridirectory.org.

Detailed Performance Summary For Chiller 15 TR 460

Project: Chillers 2023 03/15/2023
Prepared By: 09:40a. m.

Unit Parameters

Tag Name:	Chiller 15 TR 460	
Model Number:	30RAP016	
Condenser Type:	Air Cooled	
Compressor Type:		
Chiller Nameplate Voltage:		V-Ph-
Hz		
Quantity:	1	
Manufacturing Source:	Charlotte, NC USA	
Refrigerant:		
Shipping Weight:	793	lb
Operating Weight:	800	lb
Refrigerant Weight (Circuit A):	10	lb
Unit Length:	67	in
Unit Width:	41	in
Unit Height:	67	in



- 1 Chiller Height Above Ground
- 2 Horizontal Distance From Chiller to Receiver
- 3 Receiver Height Above Ground (See Note 3)

Accessories and Installed Options

Evaporator Heater Micro Channel Low Sound - Aero Acoustic Fans Single Point High Efficiency Variable Condenser Fan

Acoustic Information

Table 1. A-Weighted Sound Power Levels (dB re 1 picowatt). See note #1.

Octave Band Center Frequency, Hz	31	63	125	250	500	1k	2k	4k	8k	Overall
100% Load		55	71	79	82	82	78	76	67	87
75% Load		55	70	79	80	78	77	74	68	85
50% Load		55	68	78	78	75	74	72	68	83
25% Load		56	53	68	75	73	69	68	63	78

Table 2. <u>A-Weighted Sound Pressure Levels</u> (dB re 20 micropascals) calculated based upon user defined input for dimensions 1, 2 and 3 as shown in above diagram. See note #2 and #3.

Octave Band Center Frequency, Hz	31	63	125	250	500	1k	2k	4k	8k	Overall
100% Load		28	44	51	54	54	51	48	40	59
75% Load	-	27	43	51	52	51	49	47	40	58
50% Load		27	40	50	51	47	46	45	40	56
25% Load		29	25	41	47	45	42	40	35	51

Notes: (1) Measurements performed in accordance with AHRI Standard 370-2015 for air cooled Chillers.

- (2) Chiller is assumed to be a point source on a reflecting plane.
- (3) Without user defined input, the default dimensions used to construct Table 2 are as follows:
 - 1 Chiller Height Above Ground = 0.0 ft
 - 2 Horizontal Distance From Chiller to Receiver = 30.0 ft
 - 3 Receiver Height Above Ground = 3.0 ft