

SUBMITTAL

Project

Chillers 2023

Date

lunes, 13 de marzo de 2023

General Contractor

Mechanical Contractor

Vectos

Mechanical Engineer

Table Of Cont	ents
Project: Chillers 2023	03/15/2023
Project: Chillers 2023 Prepared By:	10:00a. m
Unit Report	3
Certified Drawing	4
Field Wiring Diagram	
Acoustic Summary	9
Detailed Performance Report	10



Unit Report For Chiller 30 TR 460

 Project: Chillers 2023
 03/15/2023

 Prepared By:
 10:00a. m.

Unit Information

Tag Name:	Chiller 30 TR 460	
Model Number:		
Condenser Type:	Air Cooled	
Compressor Type:	Scroll	
Nameplate Voltage:	460-3-60	V-Ph-Hz
Quantity:	1	
Manufacturing Source:	Charlotte, NC USA	
Refrigerant:	R410A	
Independent Refrigerant Ci		
Capacity Control Steps:	2	
Minimum Capacity:	50.0	%
Shipping Weight:	1262	lb
Operating Weight:		lb
Unit Length:	89	in
Unit Width:		in
Unit Height:	79	in

Accessories and Installed Options

Evaporator Heater
Micro Channel
Low Sound - Aero Acoustic Fans
Single Point
Fixed Speed Condenser Fan

Chiller Warranty Information (Note: for US & Canada only)

First Year - Parts Only (Standard)

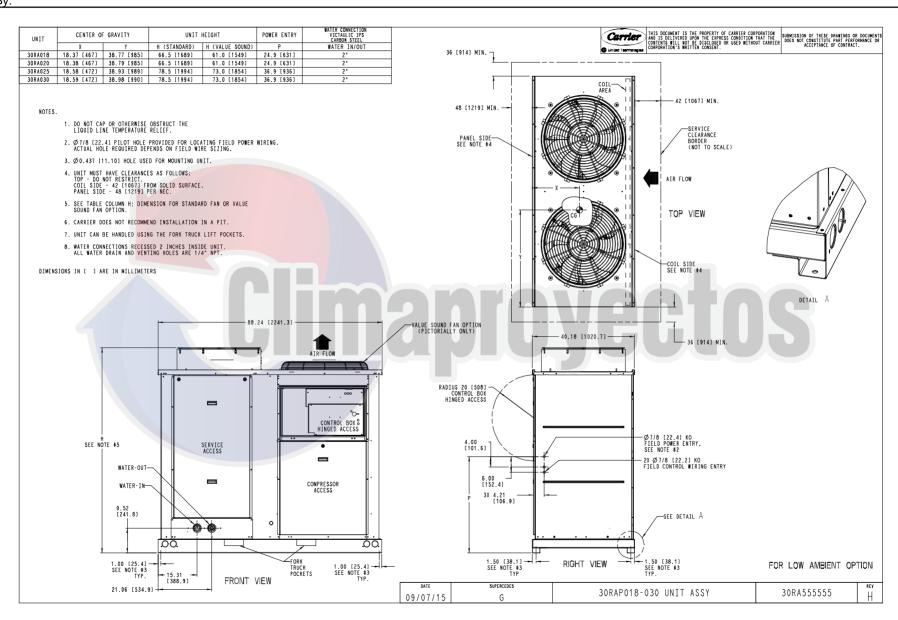
Ordering Information

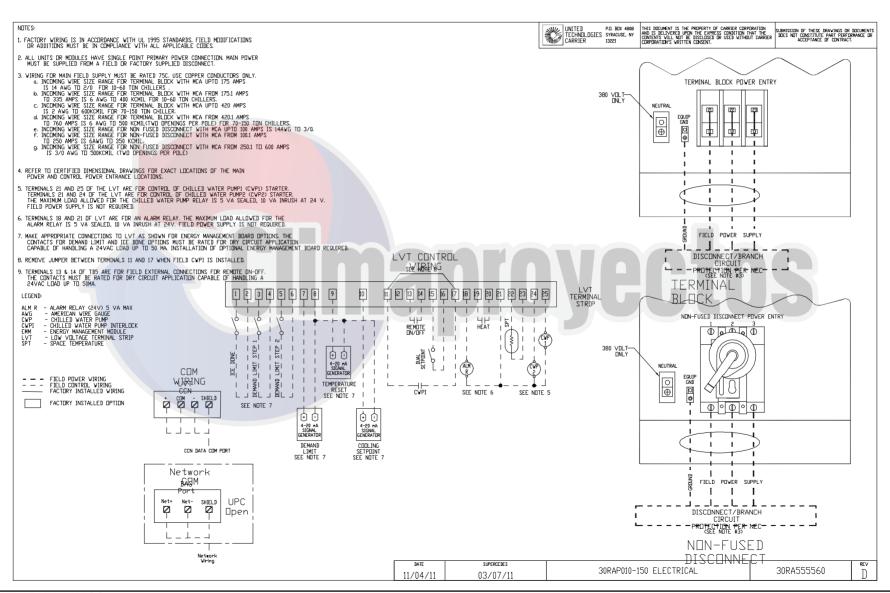
Part Number	Description	Quantity
30RAP0306D-00100	Packaged Chiller	1
	Base Unit	
	Evaporator Heater	
	Micro Channel	
	Low Sound - Aero Acoustic Fans	
	Single Point	
	Fixed Speed Condenser Fan	





Project: Chillers 2023 Prepared By:





Summary Performance Report For Chiller 30 TR 460

Project: Chillers 2023 03/15/2023
Prepared By: 03/15/2023
10:00a. m.





AquaSnap™ Air-Cooled Scroll Chiller



Unit Information

Tag Name: Chiller 30 TR 460	
Model Number: 30RAP030	
Quantity:1	
Manufacturing Source: Charlotte, NC USA	
ASHRAE 90.1: 2013/2016, 2010, 2007	
Refrigerant: R-410A	
Independent Refrigerant Circuits:1	
Shipping Weight: 1262	lb
	lb
Refrigerant Weight (Circuit A):19 I	lb
	in
Unit Width: 41 i	in
	in
Chiller Pressure Drop*: 18.5	ft H2O
*Use Chiller Pressure Drop for sizing pumps. T	This va

*Use Chiller Pressure Drop for sizing pumps. This value includes losses due to chiller piping, fittings, 40 mesh factory supplied strainer and BPHX.

Evaporator Information

Fresh Water	
0.000100	(hr-sqft-F)/BTU
44.00	°F
54.00	°F
68.88	gpm
12.1	ft H2O
p for sizing pun	nps.
	0.000100 44.00 54.00 68.88 12.1

Condenser Information

Altitude:	0.000	ft
Number of Fans:	2	
Total Condenser Fan Air Flow:1	9,400	CFM
Entering Air Temperature:	.95.0	°F

Integrated Pump Information

No Pump Selected

Performance Information

Cooling Capacity:	28.81	Tons
Total Compressor Power:	30.58	kW
Total Fan Motor Power:	2.674	kW
Total Unit Power (without pump):	33.25	kW
Efficiency (without pump) (EER):	10.40	BTU/Wh
IPLV:.IP:		BTU/Wh

Accessories and Installed Options

Evaporator Heater Micro Channel Low Sound - Aero Acoustic Fans Single Point Fixed Speed Condenser Fan

Electrical Information

Unit Voltage:	460-3-60	V-Ph-Hz
Connection Type:	Single Point	

	Electrical	Electrical
Amps	Circuit 1	Circuit 2
MCA	66.3	
MOCP	90.0	
ICF	211.7	
Rec Fuse Size	80.0	

Sound power measured in accordance with ANSI/AHRI Standard 370-2015.

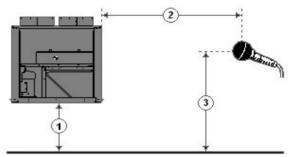
Certified in accordance with the AHRI Air-Cooled Water-Chilling Packages Certification Program, which is based on AHRI Standard 550/590 (I-P) and AHRI Standard 551/591 (SI). Certified units may be found in the AHRI Directory at www.ahridirectory.org.

Summary Performance Report For Chiller 30 TR 460

Project: Chillers 2023 03/15/2023
Prepared By: 10:00a. m.

Unit Parameters

Tag Name:	Chiller 30 TR 460	
Model Number:		
Condenser Type:	Air Cooled	
Compressor Type:		
Chiller Nameplate Voltage:		V-Ph
Hz		
Quantity:	1	
Manufacturing Source:	Charlotte, NC USA	
Refrigerant:		
Shipping Weight:		lb
Operating Weight:		lb
Refrigerant Weight (Circuit A):		lb
Unit Length:		in
Unit Width:		in
Unit Height:		in



- 1 Chiller Height Above Ground
- 2 Horizontal Distance From Chiller to Receiver
- 3 Receiver Height Above Ground (See Note 3)

Accessories and Installed Options

Evaporator Heater Micro Channel Low Sound - Aero Acoustic Fans Single Point Fixed Speed Condenser Fan

Acoustic Information

Table 1. A-Weighted Sound Power Levels (dB re 1 picowatt). See note #1.

Octave Band Center Frequency, Hz	31	63	125	250	500	1k	2k	4k	8k	Overall
100% Load		59	72	78	83	84	84	78	70	89
75% Load	1	58	68	77	83	84	83	77	67	89
50% Load	-	56	68	76	82	84	82	76	65	88
25% Load	-	55	65	74	80	81	80	74	64	86

Table 2. <u>A-Weighted Sound Pressure Levels</u> (dB re 20 micropascals) calculated based upon user defined input for dimensions 1, 2 and 3 as shown in above diagram. See note #2 and #3.

Octave Band Center Frequency, Hz	31	63	125	250	500	1k	2k	4k	8k	Overall
100% Load		32	45	51	55	56	56	50	42	62
75% Load		31	40	49	55	57	56	50	40	61
50% Load		28	40	49	55	56	54	48	38	60
25% Load		28	37	46	52	54	53	47	37	58

Notes: (1) Measurements performed in accordance with AHRI Standard 370-2015 for air cooled Chillers.

- (2) Chiller is assumed to be a point source on a reflecting plane.
- (3) Without user defined input, the default dimensions used to construct Table 2 are as follows:
 - 1 Chiller Height Above Ground = 0.0 ft
 - 2 Horizontal Distance From Chiller to Receiver = 30.0 ft
 - 3 Receiver Height Above Ground = 3.0 ft

Please refer to Performance Output Summary or Detailed Performance Report for Acoustic information







AquaSnap™ Air-Cooled Scroll Chiller



Unit Information

Tag Name:	Chiller 30 TR 460	
Model Number:		
Condenser Type:	Air Cooled	
Compressor Type:	Scroll	
Nameplate Voltage:	460-3-60	V-Ph-Hz
Quantity:	1	
Manufacturing Source:	Charlotte, NC USA	
ASHRAE 90.1: 201	3/2016, 2010 , 2007	
Refrigerant:	R- <mark>4</mark> 10A	
Capacity Control Steps:	2	
Minimum Capacity:	50.00	%
Shipping Weight:	1262	lb
Operating Weight:		
Refrigerant Weight (Circu	uit A):19	lb
Unit Length:	09	in
Unit Width:	41	in
Unit Height:		
Minimum Outdoor Opera		
Chiller Pressure Drop*:		
*Use Chiller Pressure Dr		
includes losses due to chille supplied strainer and BPHX		mesh factory

Performance Information

Cooling Capacity:	28.81	Tons
Total Compressor Power:	30.58	kW
Total Fan Motor Power:	2.674	kW
Total Unit Power (without pump):	33.25	kW
Efficiency (without pump) (EER):	10.40	BTU/Wh

Evaporator Information

Fluid Type:	Fresh Water	
Fouling Factor:		(hr-sqft-F)/BTU
Leaving Temperature:	44.00	°F
Entering Temperature:	54.00	°F
Fluid Flow:	68.88	gpm
Fluid Flow Min:	33.00	gpm
Fluid Flow Max:	133.0	gpm
*Refer to Chiller Pressure Dro	p for sizing pun	nps.
Evaporator Pressure Drop*:	12.1	ft H2O
*Refer to Chiller Pressure Dro	p for sizing pun	nps.

Condenser Information

Altitude: 0.000	ft
Number of Fans: 2	
Total Condenser Fan Air Flow: 19,400	CFM
Entering Air Temperature: 95.0	°F

Integrated Pump Information

No Pump Selected

Accessories and Installed Options

Evaporator Heater
Micro Channel
Low Sound - Aero Acoustic Fans
Single Point
Fixed Speed Condenser Fan

Electrical Information

Unit Voltage:	460-3-60	V-Ph-Hz
Connection Type:	Single Point	

	Electrical	Electrical
Amps	Circuit 1	Circuit 2
MCA	66.3	
MOCP	90.0	
ICF	211.7	
Rec Fuse Size	80.0	

Detailed Performance Summary For Chiller 30 TR 460

 Project: Chillers 2023
 03/15/2023

 Prepared By:
 10:00a. m.

Integrated Part Load Value (AHRI)

IPLV.IP:_______16.12 BTU/Wh

Unit Performance				
Percent of Full Load Capacity, %	100.00	75.00	50.00	25.00
Percent of Full Load Power, %	100.00	54.45	30.59	13.12
Unloading Sequence	A	A	Α	A
Cooling Capacity, Tons	28.81	21.61	14.40	7.202
Total Unit Power, kW	33.25	18.11	10.17	4.364
Efficiency (EER), BTU/Wh	10.40	14.32	16.99	19.80
Evaporator Data				
Fluid Entering Temperature, °F	54.00	51.49	48.99	46.50
Fluid Leaving Temperature, °F	44.00	44.00	44.00	44.00
Fluid Flow Rate, gpm	68.88	68.88	68.88	68.88
Fouling Factor, (hr-sqft-F)/BTU	0.000100	0.000100	0.000100	0.000100
Pressure Drop, psi	8.01	8.04	8.08	8.12
Condenser Data				
Entering Air Temperature, °F	95.0	80.0	65.0	55.0

For some 75% operating points, the efficiency may be calculated at a condenser inlet air operating temperature as much as 0.8 degrees higher.

Sound power measured in accordance with ANSI/AHRI Standard 370-2015.

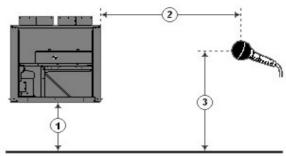
Certified in accordance with the AHRI Air-Cooled Water-Chilling Packages Certification Program, which is based on AHRI Standard 550/590 (I-P) and AHRI Standard 551/591 (SI). Certified units may be found in the AHRI Directory at www.ahridirectory.org.

Detailed Performance Summary For Chiller 30 TR 460

Project: Chillers 2023 03/15/2023
Prepared By: 10:00a. m.

Unit Parameters

Tag Name:	Chiller 30 TR 460	
Model Number:	30RAP030	
Condenser Type:	Air Cooled	
Compressor Type:		
Chiller Nameplate Voltage:	460-3-60	V-Ph
Hz		
Quantity:	1	
Manufacturing Source:	Charlotte, NC USA	
Refrigerant:	R-410A	
Shipping Weight:	1262	lb
Operating Weight:	1283	lb
Refrigerant Weight (Circuit A):	19	lb
Unit Length:	89	in
Unit Width:	41	in
Unit Height:	79	in



- 1 Chiller Height Above Ground
- 2 Horizontal Distance From Chiller to Receiver
- 3 Receiver Height Above Ground (See Note 3)

Accessories and Installed Options

Evaporator Heater Micro Channel Low Sound - Aero Acoustic Fans Single Point Fixed Speed Condenser Fan

Acoustic Information

Table 1. A-Weighted Sound Power Levels (dB re 1 picowatt). See note #1.

Octave Band Center Frequency, Hz	31	63	125	250	500	1k	2k	4k	8k	Overall
100% Load		59	72	78	83	84	84	78	70	89
75% Load		58	68	77	83	84	83	77	67	89
50% Load		56	68	76	82	84	82	76	65	88
25% Load		55	65	74	80	81	80	74	64	86

Table 2. <u>A-Weighted Sound Pressure Levels</u> (dB re 20 micropascals) calculated based upon user defined input for dimensions 1, 2 and 3 as shown in above diagram. See note #2 and #3.

Octave Band Center Frequency, Hz	31	63	125	250	500	1k	2k	4k	8k	Overall
100% Load		32	45	51	55	56	56	50	42	62
75% Load		31	40	49	55	57	56	50	40	61
50% Load		28	40	49	55	56	54	48	38	60
25% Load		28	37	46	52	54	53	47	37	58

Notes: (1) Measurements performed in accordance with AHRI Standard 370-2015 for air cooled Chillers.

- (2) Chiller is assumed to be a point source on a reflecting plane.
- (3) Without user defined input, the default dimensions used to construct Table 2 are as follows:
 - 1 Chiller Height Above Ground = 0.0 ft
 - 2 Horizontal Distance From Chiller to Receiver = 30.0 ft
 - 3 Receiver Height Above Ground = 3.0 ft