

## SUBMITTAL

## Project

Chillers 2023

### Date

lunes, 13 de marzo de 2023

### **General Contractor**

Mechanical Contractor

vectos

## **Mechanical Engineer**

### Table Of Contents

Project: Chillers 2023	03/15/2023
Prepared By:	09:19a. m.
Unit Poport	2

Unit Report	
Certified Drawing	4
Field Wiring Diagram	6
Acoustic Summary	9
Detailed Performance Report	



#### **Unit Information**

Tag Name:	Chiller 45 TR 220	
Model Number:	30RAP045	
Condenser Type:	Air Cooled	
Compressor Type:		
Nameplate Voltage:	208/230-3-60	V-Ph-Hz
Quantity:	1	
Manufacturing Source:	Charlotte, NC USA	
	R410A	
Independent Refrigerant Ci		
Capacity Control Steps:	4	
Minimum Capacity:	23.6	%
Shipping Weight:		lb
Operating Weight:	2238	lb
Unit Length:	.89	in
Unit Width:		in
Unit Height:		in
-		

#### **Accessories and Installed Options**

Evaporator Heater Micro Channel Low Sound - Aero Acoustic Fans Single Point Fixed Speed Condenser Fan

## Chiller Warranty Information (Note: for US & Canada only)

First Year - Parts Only (Standard)

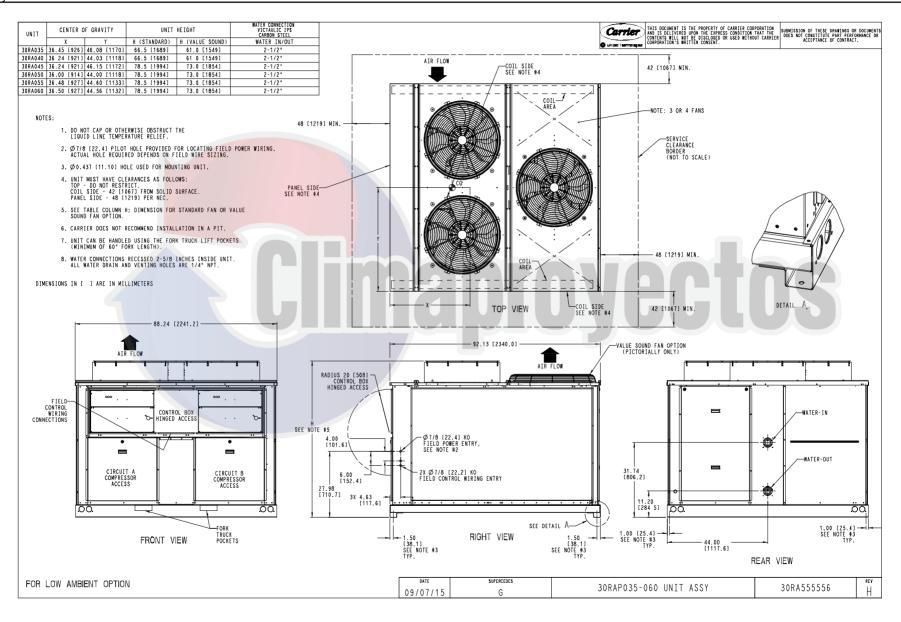
#### Ordering Information

Part Number	Description	Quantity
30RAP0455D-00100	Packaged Chiller	1
	Base Unit	
	Evaporator Heater	
	Micro Channel	
	Low Sound - Aero Acoustic Fans	
	Single Point	
	Fixed Speed Condenser Fan	

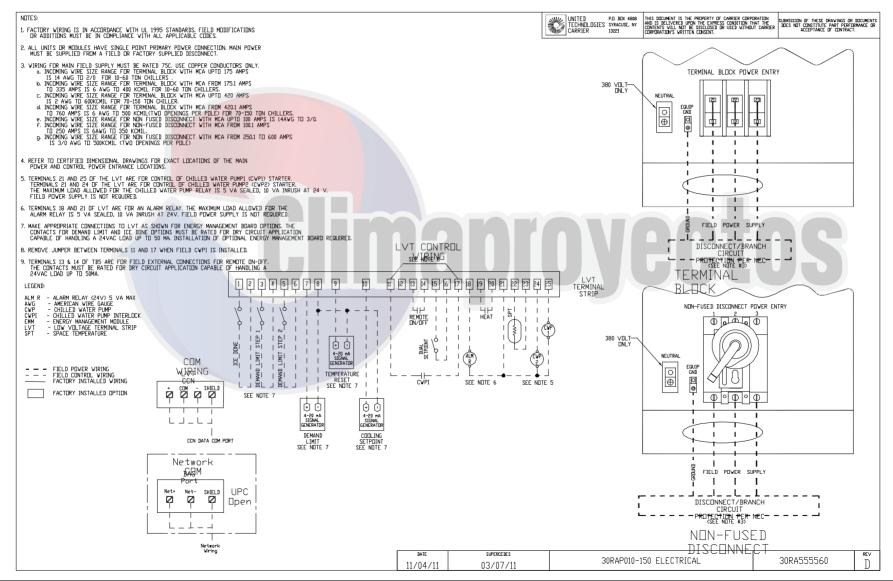


03/15/2023 09:19a. m.

## **Certified Drawing for Chiller 45 TR 220**







03/15/2023 09:19a.m.





## AquaSnap™ Air-Cooled Scroll Chiller



#### **Unit Information**

Tag Name:	Chiller 45 T	R 220	
Model Number:			
Quantity:			
Manufacturing Source:	Charlotte, NO	USA	
ASHRAE 90.1: 201	3/2016, 2010	, <mark>2007</mark>	
Refrigerant:	R	-410A	
Independent Refrigerant	Circuits:	2	
Shipping Weight:		2217	lb
Operating Weight:			lb
Refrigerant Weight (Circ	uit A):		lb
Refrigerant Weight (Circ	uit B):	17	lb
Unit Length:		89	in
Unit Width:		93	in
Unit Height:			in
Chiller Pressure Drop*:		12.9	ft H20

\*Use Chiller Pressure Drop for sizing pumps. This value includes losses due to chiller piping, fittings, 40 mesh factory supplied strainer and BPHX.

#### **Evaporator Information**

Fluid Type:	Fresh Water	
Fouling Factor:		(hr-sqft-F)/BTU
Leaving Temperature:		
Entering Temperature:		°F
Fluid Flow:		gpm
Evaporator Pressure Drop*:	7.62	ft H2O
*Refer to Chiller Pressure Dro	p for sizing pur	nps.

#### Condenser Information

Altitude: 0.00	<b>)0</b> ft
Number of Fans:	.3
Total Condenser Fan Air Flow:	0 CFM
Entering Air Temperature:95	<b>.0</b> °F

#### **Integrated Pump Information**

No Pump Selected

Sound power measured in accordance with ANSI/AHRI Standard 370-2015.



Certified in accordance with the AHRI Air-Cooled Water-Chilling Packages Certification Program, which is based on AHRI Standard 550/590 (I-P) and AHRI Standard 551/591 (SI). Certified units may be found in the AHRI Directory at www.ahridirectory.org.

#### **Performance Information**

Cooling Capacity:	45.65	Tons
Total Compressor Power:		kW
Total Fan Motor Power:		kW
Total Unit Power (without pump):	52.22	kW
Efficiency (without pump) (EER):	10.49	BTU/Wh
IPLV:.IP:	16.05	BTU/Wh

#### Accessories and Installed Options

Evaporator Heater
Micro Channel
Low Sound - Aero Acoustic Fans
Single Point
Fixed Speed Condenser Fan

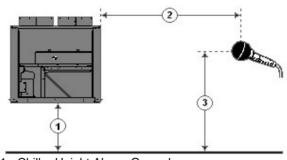
#### **Electrical Information**

Unit Voltage:..... Connection Type: 208/230-3-60 V-Ph-Hz Single Point

Electrical	Electrical
Circuit 1	Circuit 2
229.6	
250.0	
468.7	
250.0	
	Circuit 1 229.6 250.0 468.7

#### **Unit Parameters**

Tag Name:	Chiller 45 TR 220	
Model Number:	30RAP045	
Condenser Type:	Air Cooled	
Compressor Type:		
Chiller Nameplate Voltage:		V-Ph-
Hz		
Quantity:	1	
Manufacturing Source:	Charlotte, NC USA	
Refrigerant:		
Shipping Weight:		lb
Operating Weight:	2238	lb
Refrigerant Weight (Circuit A):		lb
Refrigerant Weight (Circuit B):		lb
Unit Length:		in
Unit Width:		in
Unit Height:		in
-		



1 - Chiller Height Above Ground

- 2 Horizontal Distance From Chiller to Receiver
- 3 Receiver Height Above Ground (See Note 3)

Accessories and Installed Options

Evaporator Heater Micro Channel Low Sound - Aero Acoustic Fans Single Point Fixed Speed Condenser Fan

#### Acoustic Information

 Table 1. <u>A-Weighted Sound Power Levels</u> (dB re 1 picowatt). See note #1.

Octave Band Center Frequency, Hz	31	63	125	250	500	1k	2k	4k	8k	Overall
100% Load		61	70	80	85	85	85	80	73	91
75% Load		61	70	80	85	86	85	79	70	91
50% Load		58	68	77	83	84	83	77	67	89
25% Load		59	68	78	83	84	83	77	68	89

 Table 2. <u>A-Weighted Sound Pressure Levels</u> (dB re 20 micropascals) calculated based upon user defined input for dimensions 1, 2 and 3 as shown in above diagram. See note #2 and #3.

Octave Band Center Frequency, Hz	31	63	125	250	500	1k	2k	4k	8k	Overall
100% Load		33	42	52	57	57	57	52	44	63
75% Load		33	42	51	57	57	57	51	42	63
50% Load		30	40	49	55	56	55	49	39	61
25% Load		31	40	49	55	56	55	49	40	61

Notes: (1) Measurements performed in accordance with AHRI Standard 370-2015 for air cooled Chillers.

(2) Chiller is assumed to be a point source on a reflecting plane.

(3) Without user defined input, the default dimensions used to construct Table 2 are as follows:

1 - Chiller Height Above Ground = 0.0 ft

2 - Horizontal Distance From Chiller to Receiver = 30.0 ft

3 - Receiver Height Above Ground = 3.0 ft

## Please refer to Performance Output Summary or Detailed Performance Report for Acoustic information







V-Ph-Hz

## AquaSnap™ Air-Cooled Scroll Chiller



#### **Unit Information**

Tag Name: Model Number: Condenser Type: Compressor Type:		0RAP045 ir Cooled		
Nameplate Voltage:		/230-3-60	V-Ph-	Hz
Quantity:				
Manufacturing Sour	ce: Charlotte,	NC USA		
ASHRAE 90.1:	2013/2016, 20	010, <mark>200</mark> 7		
Refrigerant:		R-410A		
Capacity Control Ste	eps:	4		
Minimum Capacity:		23.63	%	
Shipping Weight:			lb	
Operating Weight:		2238	lb	
Refrigerant Weight	(Circuit A):		lb	
Refrigerant Weight	Circuit B):		lb	
Unit Length:			in	
Unit Width:			in	
Unit Height:			in	
Minimum Outdoor C	perating Temp	:32.0	°F	
Chiller Pressure Dro	p*:	12.9	ft H2C	)
*Liss Obills Descent	- Dura fau atatu		<b>TI</b> . :	- 1

\*Use Chiller Pressure Drop for sizing pumps. This value includes losses due to chiller piping, fittings, 40 mesh factory supplied strainer and BPHX.

#### **Performance Information**

Cooling Capacity:	45.65	Tons
Total Compressor Power:	48.41	kW
Total Fan Motor Power:	3.814	kW
Total Unit Power (without pump):		kW
Efficiency (without pump) (EER):	10.49	BTU/Wh

#### **Evaporator Information**

Fluid Type:	Fresh Water	
Fouling Factor:	0.000100	(hr-sqft-F)/BTU
Leaving Temperature:		°F
Entering Temperature:		°F
Fluid Flow:	109.2	gpm
Fluid Flow Min:	53.00	gpm
Fluid Flow Max:		gpm
*Refer to Chiller Pressure Dro	op for sizing pun	nps.
Evaporator Pressure Drop*:	7.62	ft H2O
*Refer to Chiller Pressure Dre		

#### **Condenser Information**

Altitude:	0.000	ft
Number of Fans:		
Total Condenser Fan Air Flow:	.30,500	CFM
Entering Air Temperature:		°F

#### Integrated Pump Information

No Pump Selected

#### Accessories and Installed Options

Evaporator Heater
Micro Channel
Low Sound - Aero Acoustic
Single Point


Fixed Speed Condenser Fan	
Tixed opeca condenser Fair	

#### **Electrical Information**

Unit Voltage:	208/230-3-60
Connection Type:	Single Point

	Electrical	Electrical
Amps	Circuit 1	Circuit 2
MCA	229.6	
MOCP	250.0	
ICF	468.7	
Rec Fuse Size	250.0	

Fans



Project: Chillers 2023 Prepared By: 03/15/2023 09:19a. m.

#### Integrated Part Load Value (AHRI)

IPLV.IP:.....

Unit Performance				
Percent of Full Load Capacity, %	100.00	75.00	50.00	25.00
Percent of Full Load Power, %	100.00	54.67	30.71	13.94
Unloading Sequence	A	A	A	A
Cooling Capacity, Tons	45.65	34.24	22.82	11.41
Total Unit Power, kW	52.22	28.55	16.04	7.280
Efficiency (EER), BTU/Wh	10.49	14.39	17.08	18.81
Evaporator Data				
Fluid Entering Temperature, °F	54.00	51.49	48.99	46.50
Fluid Leaving Temperature, °F	44.00	44.00	44.00	44.00
Fluid Flow Rate, gpm	109.2	109.2	109.2	109.2
Fouling Factor, (hr-sqft-F)/BTU	0.000100	0.000100	0.000100	0.000100
Pressure Drop, psi	5.59	5.62	5.65	5.67
Condenser Data				
Entering Air Temperature, °F	95.0	80.0	65.0	55.0

For some 75% operating points, the efficiency may be calculated at a condenser inlet air operating temperature as much as 0.8 degrees higher.

Sound power measured in accordance with ANSI/AHRI Standard 370-2015.



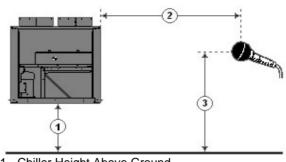
AHRIStandards 550/590 and 551/591 Certified in accordance with the AHRI Air-Cooled Water-Chilling Packages Certification Program, which is based on AHRI Standard 550/590 (I-P) and AHRI Standard 551/591 (SI). Certified units may be found in the AHRI Directory at www.ahridirectory.org.

### **Detailed Performance Summary For Chiller 45 TR 220**

Project: Chillers 2023 Prepared By: 03/15/2023 09:19a.m.

#### **Unit Parameters**

Tag Name: Model Number: Condenser Type: Compressor Type:	30RAP045 Air Cooled	
Chiller Nameplate Voltage:	208/230-3-60	V-Ph-
Hz		
Quantity:	1	
Manufacturing Source:	Charlotte, NC USA	
Refrigerant:		
Shipping Weight:		lb
Operating Weight:		lb
Refrigerant Weight (Circuit A):		lb
Refrigerant Weight (Circuit B):		lb
Unit Length:		in
Unit Width:		in
Unit Height:		in



1 - Chiller Height Above Ground

2 - Horizontal Distance From Chiller to Receiver

3 - Receiver Height Above Ground

(See Note 3)

#### **Accessories and Installed Options**

Evaporator Heater Micro Channel Low Sound - Aero Acoustic Fans Single Point Fixed Speed Condenser Fan

#### **Acoustic Information**

 Table 1. <u>A-Weighted Sound Power Levels</u> (dB re 1 picowatt). See note #1.

Octave Band Center Frequency, Hz	31	63	125	250	500	1k	2k	4k	8k	Overall
100% Load		61	70	80	85	85	85	80	73	91
75% Load		61	_70	80	85	86	85	79	70	91
50% Load		58	68	77	83	84	83	77	67	89
25% Load		59	68	78	83	84	83	77	68	89

# Table 2. <u>A-Weighted Sound Pressure Levels</u> (dB re 20 micropascals) calculated based upon user defined input for dimensions 1, 2 and 3 as shown in above diagram. See note #2 and #3.

Octave Band Center Frequency, Hz	31	63	125	250	500	1k	2k	4k	8k	Overall
100% Load		33	42	52	57	57	57	52	44	63
75% Load		33	42	51	57	57	57	51	42	63
50% Load		30	40	49	55	56	55	49	39	61
25% Load		31	40	49	55	56	55	49	40	61

Notes: (1) Measurements performed in accordance with AHRI Standard 370-2015 for air cooled Chillers.

(2) Chiller is assumed to be a point source on a reflecting plane.

(3) Without user defined input, the default dimensions used to construct Table 2 are as follows:

1 - Chiller Height Above Ground = 0.0 ft

2 - Horizontal Distance From Chiller to Receiver = 30.0 ft

3 - Receiver Height Above Ground = 3.0 ft