

# **SUBMITTAL**

## **Project**

Chillers 2023

## **Date**

lunes, 13 de marzo de 2023

**General Contractor** 

**Mechanical Contractor** 

yectos

**Mechanical Engineer** 

Table Of Conte	ents
Project: Chillers 2023	03/15/2023
Prepared By:	11:51a. m.
W. 7. D	
Unit Report	
Certified Drawing	4
Field Wiring Diagram	6
Acoustic Summary	
Detailed Performance Report	



# **Unit Report For Chiller 55 TR 460**

 Project: Chillers 2023
 03/15/2023

 Prepared By:
 11:51a. m.

#### **Unit Information**

Tag Name:	Chiller 55 TR 460	
Model Number:	30RAP055	
Condenser Type:	Air Cooled	
Compressor Type:	Scroll	
Nameplate Voltage:	460-3-60	V-Ph-Hz
Quantity:		
Manufacturing Source:	Charlotte, NC USA	
Refrigerant:	R410A	
Independent Refrigerant Cir	rcuits: 2	
Capacity Control Steps:	4	
Minimum Capacity:	22.9	%
Shipping Weight:	2338	lb
Operating Weight:	2369	lb
Unit Length:	89	in
Unit Width:	93	in
Unit Height:	79	in

## **Accessories and Installed Options**

Evaporator Heater
Micro Channel
Low Sound - Aero Acoustic Fans
Single Point
Fixed Speed Condenser Fan

## Chiller Warranty Information (Note: for US & Canada only)

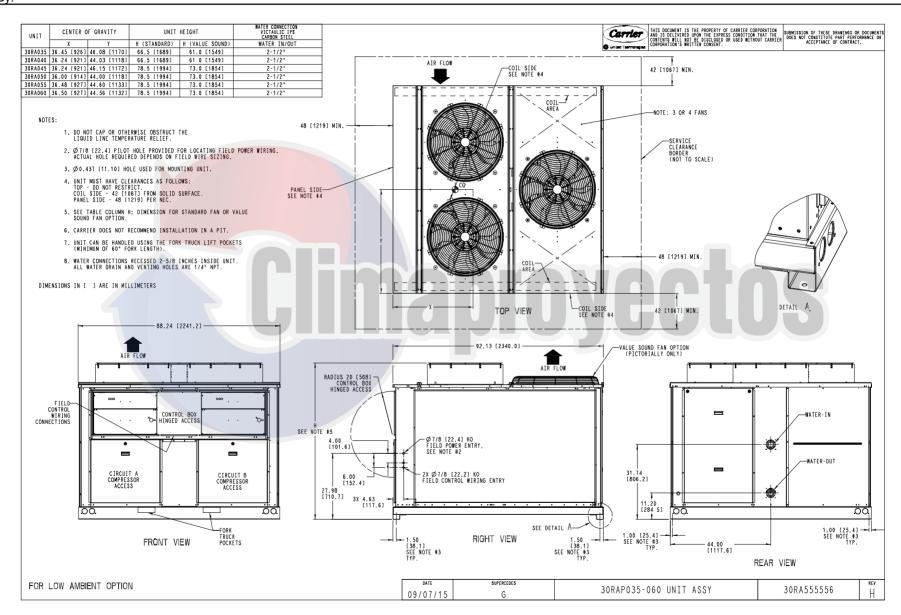
First Year - Parts Only (Standard)

## **Ordering Information**

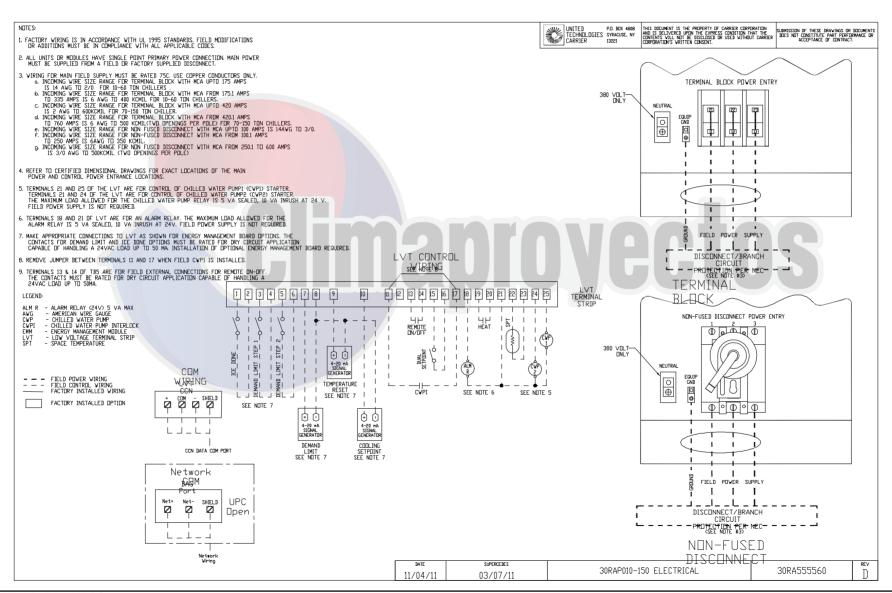
Part Number	Description	Y	Quantity
30RAP0556D-00100	Packaged Chiller		1
	Base Unit		
	Evaporator Heater		
	Micro Channel		
	Low Sound - Aero Acoustic Fans		
	Single Point		
	Fixed Speed Condenser Fan		



Project: Chillers 2023
Prepared Bv:



Project: Chillers 2023
Prepared Bv:







# AquaSnap™ Air-Cooled Scroll Chiller



#### **Unit Information**

Tag Name: Chiller 55 TR 460 Model Number: 30RAP055	
Quantity:1	
Manufacturing Source: Charlotte, NC USA	
ASHRAE 90.1: <b>2013/2016, 2010, 2007</b>	•
Refrigerant: R-410A	
Independent Refrigerant Circuits: 2	2
Shipping Weight: 2338	3 lb
Operating Weight: 2369	lb
Refrigerant Weight (Circuit A): 19	) lb
Refrigerant Weight (Circuit B): 19	) lb
Unit Length: 89	) in
Unit Width: 93	in
Unit Height: 79	in
Chiller Pressure Drop*:12.6	ft H2O

\*Use Chiller Pressure Drop for sizing pumps. This value includes losses due to chiller piping, fittings, 40 mesh factory supplied strainer and BPHX.

#### **Evaporator Information**

Fluid Type:	Fresh Water	
Fouling Factor:	0.000100	(hr-sqft-F)/BTU
Leaving Temperature:	44.00	°F
	54.00	°F
Fluid Flow:	123.8	gpm
Evaporator Pressure Drop*:	5.80	ft H2O
*Refer to Chiller Pressure Dro	p for sizing pun	nps.

#### **Condenser Information**

Altitude: 0.00	0	ft
Number of Fans:	4	
Total Condenser Fan Air Flow: 38,80	0	CFM
Entering Air Temperature: 95.	0	°F

## **Integrated Pump Information**

No Pump Selected

## **Performance Information**

Cooling Capacity:	51.78	Tons
Total Compressor Power:	55.62	kW
Total Fan Motor Power:	5.343	kW
Total Unit Power (without pump):	60.97	kW
Efficiency (without pump) (EER):	10.19	BTU/Wh
IPLV:.IP:	14.97	BTU/Wh

#### **Accessories and Installed Options**

Evaporator Heater
Micro Channel
Low Sound - Aero Acoustic Fans
Single Point
Fixed Speed Condenser Fan

#### **Electrical Information**

Unit Voltage:	460-3-60	V-Ph-Hz
Connection Type:	Single Point	

	Electrical	Electrical
Amps	Circuit 1	Circuit 2
MCA	118.3	
MOCP	125.0	
ICF	267.5	
Rec Fuse Size	125.0	

Sound power measured in accordance with ANSI/AHRI Standard 370-2015.

Certified in accordance with the AHRI Air-Cooled Water-Chilling Packages Certification Program, which is based on AHRI Standard 550/590 (I-P) and AHRI Standard 551/591 (SI). Certified units may be found in the AHRI Directory at www.ahridirectory.org.

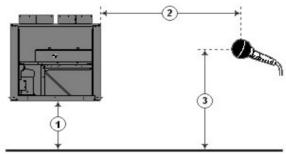
# **Summary Performance Report For Chiller 55 TR 460**

Project: Chillers 2023 03/15/2023
Prepared By: 11:51a. m.

#### **Unit Parameters**

H

Tag Name:	Chiller 55 TR 460	
Model Number:	30RAP055	
Condenser Type:	Air Cooled	
Compressor Type:		
Chiller Nameplate Voltage:		V-P
·lz		
Quantity:		
Manufacturing Source:	Charlotte, NC USA	
Refrigerant:		
Shipping Weight:	2338	lb
Operating Weight:		lb
Refrigerant Weight (Circuit A):	19	lb
Refrigerant Weight (Circuit B):	19	lb
Unit Length:		in
Unit Width:	93	in
Unit Height:	79	in



- 1 Chiller Height Above Ground
- 2 Horizontal Distance From Chiller to Receiver
- 3 Receiver Height Above Ground (See Note 3)

#### **Accessories and Installed Options**

Evaporator Heater
Micro Channel
Low Sound - Aero Acoustic Fans

Single Point Fixed Speed Condenser Fan

#### **Acoustic Information**

Table 1. A-Weighted Sound Power Levels (dB re 1 picowatt). See note #1.

Octave Band Center Frequency, Hz	31	63	125	250	500	1k	2k	4k	8k	Overall
100% Load		61	71	79	84	86	86	79	70	91
75% Load		60	71	79	84	86	85	79	<b>7</b> 0	91
50% Load		58	69	78	84	85	84	78	68	90
25% Load		57	68	76	81	83	82	76	67	88

Table 2. <u>A-Weighted Sound Pressure Levels</u> (dB re 20 micropascals) calculated based upon user defined input for dimensions 1, 2 and 3 as shown in above diagram. See note #2 and #3.

Octave Band Center Frequency, Hz	31	63	125	250	500	1k	2k	4k	8k	Overall
100% Load		32	43	51	56	58	57	51	42	63
75% Load		32	43	51	56	58	57	51	42	63
50% Load		30	41	50	56	57	56	50	40	62
25% Load		29	40	48	53	55	54	48	39	59

Notes: (1) Measurements performed in accordance with AHRI Standard 370-2015 for air cooled Chillers.

- (2) Chiller is assumed to be a point source on a reflecting plane.
- (3) Without user defined input, the default dimensions used to construct Table 2 are as follows:
  - 1 Chiller Height Above Ground = 0.0 ft
  - 2 Horizontal Distance From Chiller to Receiver = 30.0 ft
  - 3 Receiver Height Above Ground = 3.0 ft

# Please refer to Performance Output Summary or Detailed Performance Report for Acoustic information







# AquaSnap™ Air-Cooled Scroll Chiller



#### **Unit Information**

int initiation		
Tag Name:	Chiller 55 TR 460	
Model Number:	30RAP055	
Condenser Type:	Air Cooled	
Compressor Type:	Scroll	
Nameplate Voltage:	460-3-60	V-Ph-Hz
Quantity:	1	
Manufacturing Source:	Charlotte, NC USA	
ASHRAE 90.1: <b>201</b>	3/2016, 2010, 2007	
Refrigerant:	R-410A	
Capacity Control Steps:	4	
Minimum Capacity:	22.92	%
Shipping Weight:	2338	lb
Minimum Capacity: Shipping Weight: Operating Weight:	2369	lb
Refrigerant Weight (Circu	uit A):19	lb
Refrigerant Weight (Circu	uit B): <b>19</b>	lb
Unit Length:	89	in
Unit Width:		in
Unit Height:	79	in
Minimum Outdoor Opera	ting Temp: 32.0	°F
Chiller Pressure Drop*:		

\*Use Chiller Pressure Drop for sizing pumps. This value includes losses due to chiller piping, fittings, 40 mesh factory supplied strainer and BPHX.

#### **Performance Information**

Cooling Capacity:51	.78	Tons
Total Compressor Power: 55	.62	kW
Total Fan Motor Power: 5.3	343	kW
Total Unit Power (without pump):60	.97	kW
Efficiency (without pump) (EER):10	.19	BTU/Wh

#### **Evaporator Information**

Fluid Type:	Fresh Water	
Fouling Factor:	0.000100	(hr-sqft-F)/BTU
Leaving Temperature:	44.00	°F
Entering Temperature:	54.00	°F
Fluid Flow:	123.8	gpm
Fluid Flow Min:	63.00	gpm
Fluid Flow Max:	251.0	gpm
*Refer to Chiller Pressure Dro	p for sizing pun	nps.
Evaporator Pressure Drop*:	5.80	ft H2O
*Refer to Chiller Pressure Dro	p for sizing pun	nps.

#### **Condenser Information**

Altitude: 0.000	ft
Number of Fans: 4	
Total Condenser Fan Air Flow:38,800	CFM
Entering Air Temperature: 95.0	°F

#### **Integrated Pump Information**

No Pump Selected

## **Accessories and Installed Options**

Evaporator Heater
Micro Channel
Low Sound - Aero Acoustic Fans
Single Point
Fixed Speed Condenser Fan

## **Electrical Information**

Unit Voltage:	460-3-60	V-Ph-Hz
Connection Type:	Single Point	

Amps	Electrical Circuit 1	Electrical Circuit 2
MCA	118.3	
MOCP	125.0	
ICF	267.5	
Rec Fuse Size	125.0	

# **Detailed Performance Summary For Chiller 55 TR 460**

 Project: Chillers 2023
 03/15/2023

 Prepared By:
 11:51a. m.

**Integrated Part Load Value (AHRI)** 

IPLV.IP:\_\_\_\_\_\_\_14.97 BTU/Wh

Unit Performance				
Percent of Full Load Capacity, %	100.00	75.00	50.00	25.00
Percent of Full Load Power, %	100.00	54.69	32.10	16.10
Unloading Sequence	A	Α	A	A
Cooling Capacity, Tons	51.78	38.83	25.89	12.94
Total Unit Power, kW	60.97	33.34	19.57	9.812
Efficiency (EER), BTU/Wh	10.19	13.98	15.88	15.83
Evaporator Data				
Fluid Entering Temperature, °F	54.00	51.49	48.99	46.50
Fluid Leaving Temperature, °F	44.00	44.00	44.00	44.00
Fluid Flow Rate, gpm	123.8	123.8	123.8	123.8
Fouling Factor, (hr-sqft-F)/BTU	0.000100	0.000100	0.000100	0.000100
Pressure Drop, psi	5.45	5.47	5.50	5.52
Condenser Data				
Entering Air Temperature, °F	95.0	80.0	65.0	55.0

For some 75% operating points, the efficiency may be calculated at a condenser inlet air operating temperature as much as 0.8 degrees higher.

Sound power measured in accordance with ANSI/AHRI Standard 370-2015.

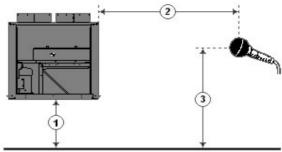
Certified in accordance with the AHRI Air-Cooled Water-Chilling Packages Certification Program, which is based on AHRI Standard 550/590 (I-P) and AHRI Standard 551/591 (SI). Certified units may be found in the AHRI Directory at www.ahridirectory.org.

# **Detailed Performance Summary For Chiller 55 TR 460**

Project: Chillers 2023 03/15/2023
Prepared By: 11:51a. m.

#### **Unit Parameters**

Tag Name:	Chiller 55 TR 460	
Model Number:		
Condenser Type:	Air Cooled	
Compressor Type:		
Chiller Nameplate Voltage:	460-3-60	V-Ph-
Hz		
Quantity:	1	
Manufacturing Source:	Charlotte, NC USA	
Refrigerant:	R-410A	
Shipping Weight:	2338	lb
Operating Weight:	2369	lb
Refrigerant Weight (Circuit A):	19	lb
Refrigerant Weight (Circuit B):	19	lb
Unit Length:		in
Unit Width:		in
Unit Height:	79	in



- 1 Chiller Height Above Ground
- 2 Horizontal Distance From Chiller to Receiver
- 3 Receiver Height Above Ground (See Note 3)

#### **Accessories and Installed Options**

Evaporator Heater
Micro Channel
Low Sound - Aero Acoustic Fans

Single Point Fixed Speed Condenser Fan

#### **Acoustic Information**

Table 1. A-Weighted Sound Power Levels (dB re 1 picowatt). See note #1.

Octave Band Center Frequency, Hz	31	63	125	250	500	1k	2k	4k	8k	Overall
100% Load		61	71	79	84	86	86	79	70	91
75% Load	<b></b> -	60	71	79	84	86	85	79	70	91
50% Load		58	69	78	84	85	84	78	<b>6</b> 8	90
25% Load	<b></b> -	57	68	76	81	83	82	76	67	88

Table 2. <u>A-Weighted Sound Pressure Levels</u> (dB re 20 micropascals) calculated based upon user defined input for dimensions 1, 2 and 3 as shown in above diagram. See note #2 and #3.

Octave Band Center Frequency, Hz	31	63	125	250	500	1k	2k	4k	8k	Overall
100% Load		32	43	51	56	58	57	51	42	63
75% Load		32	43	51	56	58	57	51	42	63
50% Load		30	41	50	56	57	56	50	40	62
25% Load		29	40	48	53	55	54	48	39	59

Notes: (1) Measurements performed in accordance with AHRI Standard 370-2015 for air cooled Chillers.

- (2) Chiller is assumed to be a point source on a reflecting plane.
- (3) Without user defined input, the default dimensions used to construct Table 2 are as follows:
  - 1 Chiller Height Above Ground = 0.0 ft
  - 2 Horizontal Distance From Chiller to Receiver = 30.0 ft
  - 3 Receiver Height Above Ground = 3.0 ft