

SUBMITTAL

Project

Chillers 2023

Date

lunes, 13 de marzo de 2023

General Contractor

Mechanical Contractor

yectos

Mechanical Engineer

Table Of Conte	ents
Project: Chillers 2023	03/15/2023
Prepared By:	12:04p. m.
Unit Report	3
Certified Drawing	
Field Wiring Diagram	6
Acoustic Summary	
Detailed Performance Report	



Unit Report For Chiller 120 TR 220

Project: Chillers 2023 03/15/2023
Prepared By: 12:04p. m.

Unit Information

Tag Name:	Chiller 120 TR 220	
Model Number:	30RB120	
Condenser Type:	Air Cooled	
Compressor Type:	Scroll	
Nameplate Voltage:	208/230-3-60	V-Ph-Hz
Quantity:	1	
Manufacturing Source:		
Refrigerant:	R410A	
Independent Refrigerant Ci	rcuits:2	
Capacity Control Steps:	5	
Minimum Capacity:		%
Shipping Weight:	6744	lb
Operating Weight:	7119	lb
Unit Length:	189	in
Unit Width:	89	in
Unit Height:	90	in

Accessories and Installed Options

Freeze Protection
Micro Channel
Single Point
Coil Trim Panels (Header side only)

Chiller Warranty Information (Note: for US & Canada only)

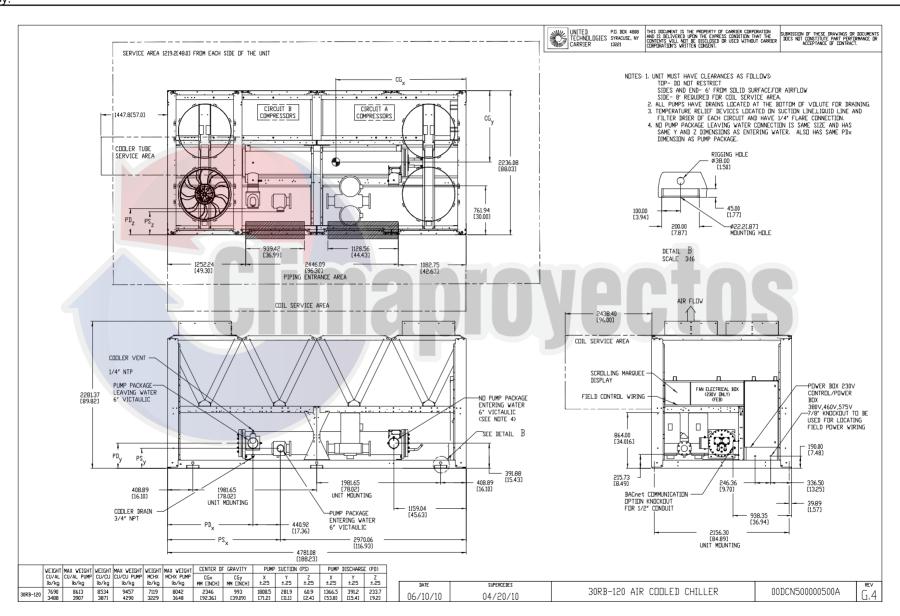
First Year - Parts Only (Standard)

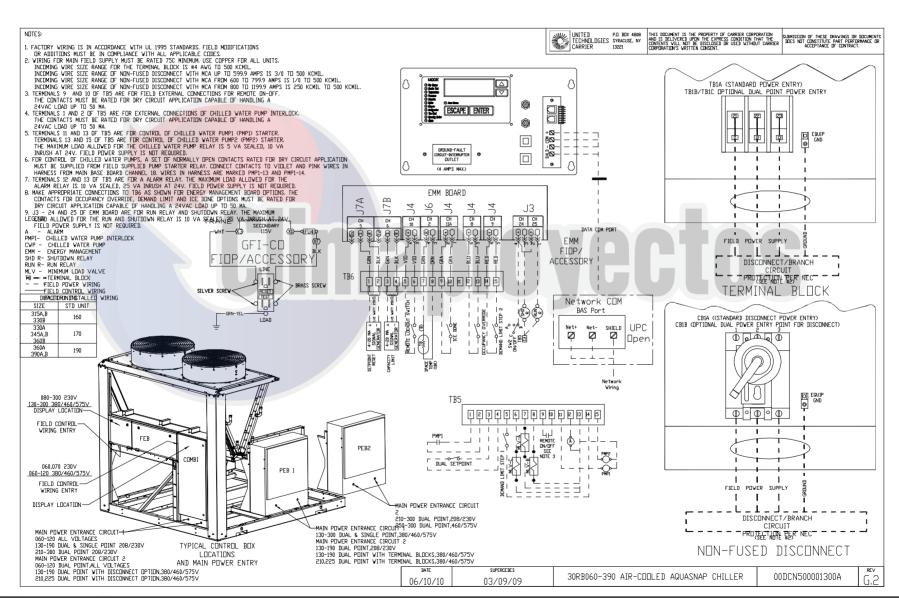
Ordering Information

Part Number	Description	Quantity
30RBX12054-L3	Packaged Chiller	1
	Base Unit	
	Freeze Protection	
	Micro Channel	
	Single Point	
	Coil Trim Panels (Header side only)	



Project: Chillers 2023 Prepared By:





Summary Performance Report For Chiller 120 TR 220

Project: Chillers 2023 03/15/2023
Prepared By: 12:04p. m.





AquaSnap™ Air-Cooled Scroll Chiller



Unit Information

Tag Name: Chiller 120 TR 220 Model Number: 30RB120	
Quantity:1	
Manufacturing Source: Charlotte, NC USA	
ASHRAE 90.1: 2013/2016, 2010, 2007	
Refrigerant: R-410A	
Independent Refrigerant Circuits: 2	
Shipping Weight: 6744	lb
Operating Weight: 7119	lb
Refrigerant Weight (Circuit A):43	lb
Refrigerant Weight (Circuit B):57	lb
Unit Length:189	in
Unit Width:89	in
Unit Height: 90	in

Evaporator Information

Fluid Type:	Fresh Water	
Fouling Factor:	0.000100	(hr-sqft-F)/BTL
Leaving Temperature:	44.00	°F ,
Entering Temperature:	54.00	°F
Fluid Flow:	282.1	gpm
Pressure Drop:	10.8	ft H2O

Condenser Information

Altitude:	0.000	ft
Number of Fans:	7	
Total Condenser Fan Air Flow:	86,800	CFM
Entering Air Temperature:	95.0	°F

Integrated Pump Information

No Pump Selected

Performance Information

Cooling Capacity:	118.0	Tons
Total Compressor Power:	119.7	kW
Total Fan Motor Power:	18.06	kW
Total Unit Power (without pump):	137.7	kW
Efficiency (without pump) (EER):	10.28	BTU/Wh
IPLV:.IP:	13.82	BTU/Wh

Accessories and Installed Options

Freeze Protection Micro Channel Single Point Coil Trim Panels (Header side only)

Electrical Information

Unit Voltage:	208/230-3-60	V-Ph-Hz
Connection Type:	Single Point	
Minimum Voltage:	187	Volts
Maximum Voltage:	253	Volts

Amps	Electrical Circuit 1	Electrical Circuit 2
MCA	578.1	
MOCP	600.0	
ICF	1032.3	
Rec Fuse Size	600.0	

Sound power measured in accordance with ANSI/AHRI Standard 370-2015.



Certified in accordance with the AHRI Air-Cooled Water-Chilling Packages Certification Program, which is based on AHRI Standard 550/590 (I-P) and AHRI Standard 551/591 (SI). Certified units may be found in the AHRI Directory at www.ahridirectory.org.

Summary Performance Report For Chiller 120 TR 220

Project: Chillers 2023 03/15/2023
Prepared By: 12:04p. m.

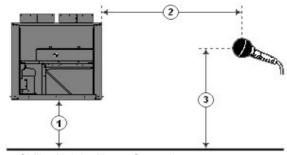


Summary Performance Report For Chiller 120 TR 220

Project: Chillers 2023 03/15/2023
Prepared By: 12:04p. m.

Unit Parameters

Tag Name:	Chiller 120 TR 220	
Model Number:		
Condenser Type:	Air Cooled	
Compressor Type:		
Chiller Nameplate Voltage:		V-PI
Hz		
Quantity:	1	
Manufacturing Source:	Charlotte, NC USA	
Refrigerant:	R-410A	
Shipping Weight:		lb
Operating Weight:	7119	lb
Refrigerant Weight (Circuit A):	43	lb
Refrigerant Weight (Circuit B):	57	lb
Unit Length:	189	in
Unit Width:	89	in
Unit Height:		in



- 1 Chiller Height Above Ground
- 2 Horizontal Distance From Chiller to Receiver
- 3 Receiver Height Above Ground (See Note 3)

Accessories and Installed Options

Freeze Protection
Micro Channel

Single Point
Coil Trim Panels (Header side only)

Acoustic Information

Table 1. A-Weighted Sound Power Levels (dB re 1 picowatt). See note #1.

Octave Band Center Frequency, Hz	31	63	125	250	500	1k	2k	4k	8k	Overall
100% Load		68	80	87	93	98	92	89	81	101
75% Load	10	68	80	87	93	98	92	88	80	100
50% Load		67	80	87	92	97	91	88	79	100
25% Load		65	80	85	90	94	89	86	76	97

Table 2. <u>A-Weighted Sound Pressure Levels</u> (dB re 20 micropascals) calculated based upon user defined input for dimensions 1, 2 and 3 as shown in above diagram. See note #2 and #3.

Octave Band Center Frequency, Hz	31	63	125	250	500	1k	2k	4k	8k	Overall
100% Load		40	51	59	65	70	64	61	52	72
75% Load		40	51	59	65	69	64	60	52	72
50% Load		39	51	58	64	69	63	59	51	71
25% Load		37	52	57	62	66	61	58	48	69

Notes: (1) Measurements performed in accordance with AHRI Standard 370-2015 for air cooled Chillers.

- (2) Chiller is assumed to be a point source on a reflecting plane.
- (3) Without user defined input, the default dimensions used to construct Table 2 are as follows:
 - 1 Chiller Height Above Ground = 0.0 ft
 - 2 Horizontal Distance From Chiller to Receiver = 30.0 ft
 - 3 Receiver Height Above Ground = 3.0 ft

Please refer to Performance Output Summary or Detailed Performance Report for Acoustic information







AquaSnap™ Air-Cooled Scroll Chiller



Unit Information

Tag Name: Chiller 120	TR 220	
Model Number: 30		
Condenser Type: Air	Cooled	
Compressor Type:		
Nameplate Voltage: 208/2	30-3-60	V-Ph-Hz
Quantity:	1	
Manufacturing Source: Charlotte, N	IC USA	
ASHRAE 90.1: 2013/2016, 201		
Refrigerant:		
Capacity Control Steps:		
Minimum Capacity:		%
Shipping Weight:Operating Weight:	6744	lb
Operating Weight:	7119	lb
Refrigerant Weight (Circuit A):		lb
Refrigerant Weight (Circuit B):	57	lb
Unit Length:		in
Unit Width:		in
Unit Height:	90	in
Minimum Outdoor Operating Temp:	32.0	°F

Performance Information

Cooling Capacity:	118.0	Tons
Total Compressor Power:	119.7	kW
Total Fan Motor Power:	18.06	kW
Total Unit Power (without pump):	137.7	kW
Efficiency (without pump) (EER):	10.28	BTU/Wh

Evaporator Information

Fluid Type:	Fresh Water	
Fouling Factor:	0.000100	(hr-sqft-F)/BTU
Leaving Temperature:	44.00	°F
Entering Temperature:		°F
Fluid Flow:	282.1	gpm
Fluid Flow Min:	144.0	gpm
Fluid Flow Max:	576.0	gpm
Pressure Drop:		ft H2O

Condenser Information

Altitude: 0.000	ft
Number of Fans:7	
Total Condenser Fan Air Flow: 86,800	CFM
Entering Air Temperature: 95.0	°F

Integrated Pump Information

No Pump Selected

Accessories and Installed Options
Freeze Protection
Micro Channel
Single Point

Coil Trim Panels (Header side only)

Electrical Information

Unit Voltage:	208/230-3-60	V-Ph-Hz
Connection Type:	Single Point	
Minimum Voltage:	187	Volts
Maximum Voltage:	253	Volts

	Electrical	Electrical
Amps	Circuit 1	Circuit 2
MCA	578.1	
MOCP	600.0	
ICF	1032.3	
Rec Fuse Size	600.0	

Detailed Performance Summary For Chiller 120 TR 220

 Project: Chillers 2023
 03/15/2023

 Prepared By:
 12:04p. m.

Integrated Part Load Value (AHRI)

IPLV.IP:______13.82 BTU/Wh

Unit Performance				
Percent of Full Load Capacity, %	100.00	75.00	50.00	25.00
Percent of Full Load Power, %	100.00	59.03	36.30	16.61
Unloading Sequence	В	В	В	В
Cooling Capacity, Tons	118.0	88.50	59.00	29.50
Total Unit Power, kW	137.7	81.29	50.00	22.87
Efficiency (EER), BTU/Wh	10.28	13.06	14.16	15.48
Evaporator Data				
Fluid Entering Temperature, °F	54.00	51.49	48.99	46.50
Fluid Leaving Temperature, °F	44.00	44.00	44.00	44.00
Fluid Flow Rate, gpm	282.1	282.1	282.1	282.1
Fouling Factor, (hr-sqft-F)/BTU	0.000100	0.000100	0.000100	0.000100
Pressure Drop, psi	4.70	4.72	4.74	4.77
Condenser Data				
Entering Air Temperature, °F	95.0	80.0	65.0	55.0

Sound power measured in accordance with ANSI/AHRI Standard 370-2015.

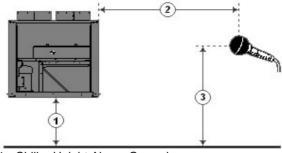
Certified in accordance with the AHRI Air-Cooled Water-Chilling Packages Certification Program, which is based on AHRI Standard 550/590 (I-P) and AHRI Standard 551/591 (SI). Certified units may be found in the AHRI Directory at www.ahridirectory.org.

Detailed Performance Summary For Chiller 120 TR 220

Project: Chillers 2023 03/15/2023
Prepared By: 12:04p. m.

Unit Parameters

Tag Name:	Chiller 120 TR 220	
Model Number:	30RB120	
Condenser Type:	Air Cooled	
Compressor Type:		
Chiller Nameplate Voltage:	208/230-3-60	V-Ph-
Hz		
Quantity:	1	
Manufacturing Source:	Charlotte, NC USA	
Refrigerant:	R-410A	
Shipping Weight:	6744	lb
Operating Weight:	7119	lb
Refrigerant Weight (Circuit A):	43	lb
Refrigerant Weight (Circuit B):	57	lb
Unit Length:	189	in
Unit Width:	89	in
Unit Height:	90	in



- 1 Chiller Height Above Ground
- 2 Horizontal Distance From Chiller to Receiver
- 3 Receiver Height Above Ground (See Note 3)

Accessories and Installed Options

Freeze Protection
Micro Channel

Single Point Coil Trim Panels (Header side only)

Acoustic Information

Table 1. A-Weighted Sound Power Levels (dB re 1 picowatt). See note #1.

Octave Band Center Frequency, Hz	31	63	125	250	500	1k	2k	4k	8k	Overall
100% Load		68	80	87	93	98	92	89	81	101
75% Load)	68	80	87	93	98	92	88	80	100
50% Load		67	80	87	92	97	91	88	79	100
25% Load	J	65	80	85	90	94	89	86	76	97

Table 2. <u>A-Weighted Sound Pressure Levels</u> (dB re 20 micropascals) calculated based upon user defined input for dimensions 1, 2 and 3 as shown in above diagram. See note #2 and #3.

Octave Band Center Frequency, Hz	31	63	125	250	500	1k	2k	4k	8k	Overall
100% Load		40	51	59	65	70	64	61	52	72
75% Load		40	51	59	65	69	64	60	52	72
50% Load		39	51	58	64	69	63	59	51	71
25% Load		37	52	57	62	66	61	58	48	69

Notes: (1) Measurements performed in accordance with AHRI Standard 370-2015 for air cooled Chillers.

- (2) Chiller is assumed to be a point source on a reflecting plane.
- (3) Without user defined input, the default dimensions used to construct Table 2 are as follows:
 - 1 Chiller Height Above Ground = 0.0 ft
 - 2 Horizontal Distance From Chiller to Receiver = 30.0 ft
 - 3 Receiver Height Above Ground = 3.0 ft